# Honeywell Cloud Link 4 G Modem Quick Start Guide

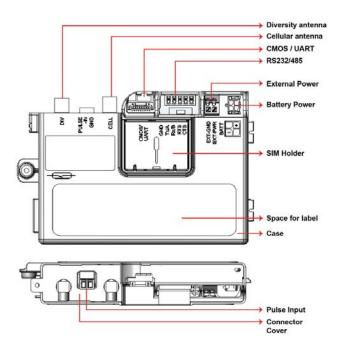


We thank you for being a part of the Honeywell Thermal IQ experience. With Thermal IQ, you can access the right information at the right time and get ahead of problems to minimize downtime and maximizing uptime. Honeywell's Thermal IQ is part of the larger Honeywell Connected Plant offering.


Developed by the thermal process experts at Honeywell, Thermal IQ is a remote monitoring solution that securely connects your combustion equipment to the cloud, making critical thermal process data available anytime, anywhere on any smart device.

This Quick Start Guide will guide you the process of installing your Cloud Link modem.


## Cloud Link Modem




## Composite Case Kit includes: Modem, Antennas, SIM Card, Grommets





## DIN Rail Kit includes: Modem, SIM Card, DIN Rail Plate & Clips




## Installing the DIN Rail Mount Kit







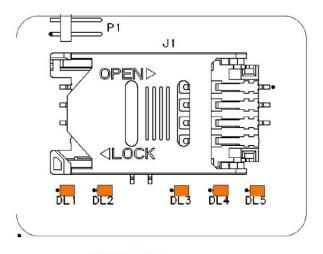
## Installing the Composite Case Kit





Use mounting slots on top & bottom of composite case

## SIM Card & LED Indicators





LED Locations



## LED 1

Call establised	High Speed LED blink (8 blinks per second)		
Call establishment in progress	Medium speed LED blink (2 blinks per second)		
Call establishment fail	Low speed LED blink (1 blink per second)		
No Network connection	LED off		

#### LED 2

RSSI excellent	5 blinks per second	
RSSI good	2 blinks per second	
RSSI fair	SSI fair 1 blink every second	
RSSI poor	RSSI poor 1 blink every 2 seconds	
No signal.	1 blink every 5 seconds	
no RSSI	LED OFF	



LED 3		LED 4		LED 5		
Number of blinks						
All LEDs blink at once						Separator
	1 blink		1 blink		1 blink	Low Super Capacitor voltage
•••	1 blink	•••	1 blink		2 blinks	External OTA Firmware upgrade flash memory Fault
•••	1 blink	•••	1 blink		3 blinks	BLE UART communication fall
•••	1 blink	•	2 blinks	•	1 blink	BLE MAC address not configured
•••	1 blink	•	2 blinks		2 blinks	Modern UART communication fail
•••	1 blink	•••	2 blinks		3 blinks	Config data checksum error
•••	1 blink		3 blinks	•	1 blink	IP Address or port # not configured
•••	1 blink		3 blinks		2 blinks	Security Certificate Error
•••	1 blink		3 blinks		3 blinks	Low Battery Capacity Indication
•••	2 blinks	•	2 blinks		1 blink	External Data flash memory Fault
•••	2 blinks	•	2 blinks		2 blinks	Network comm fail
•••	2 blinks		2 blinks		3 blinks	SIM Card Error
All LEDs blink three times					MiCell Microcontroller power cycle occurred	
All LEDs blink two times					MiCell Microcontroller Watchdog timeout occurred	

#### For more information

The Honeywell Thermal Solutions family of products includes Honeywell Combustion Safety, Honeywell Combustion Service, Eclipse, Exothermics, Hauck, Kromschroder and Maxon. To learn about our products visit ThermalSolutions.honeywell.com or contact your Honeywell Sales Engineer

#### **Honeywell Process Solutions**

Honeywell Thermal Solutions (HTS) 1250 West Sam Houston Parkway South Houston, TX 77042

Visit Combustion.Honeywell.com/Thermal-IQ