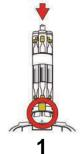
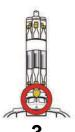
RAE-Sep™ Tube Cartridge For MultiRAE



Press cartridge into place with "square" button aligned with arrow on inlet



Turn clockwise to tighten



"Arrow" button should align with arrow on inlet



Install dust filter



Cartridge is now ready for use

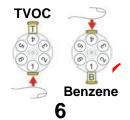


WARNING /

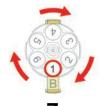


The RAE-Sep Tube Cartridge should only be used with a MultiRAE monitor equipped with a 4R+ 9.8eV PID lamp.

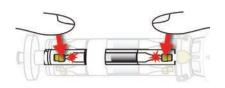
Using any other PID sensor, monitor, or products from other manufacturers, will result in inaccurate benzene detection or measurement and possible serious injury or death.



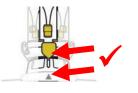
Select Benzene mode ("B" is showing)



Turn top of cartridge to select tube 1



Press yellow buttons at both ends of selected tube to break ends



Make sure cartridge is firmly in place and arrows are aligned



Make sure Benzene mode is selected



For more information www.honeywellanalytics.com

P/N: M01-4051-000 Rev B August 2019